



140UEX

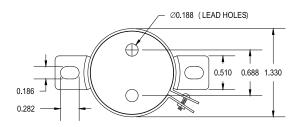
CHASSIS MOUNT – SHIELDED IMPEDANCE MATCHING TRANSFORMER

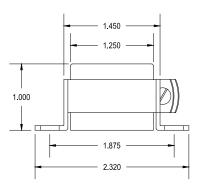
This transformer operates in the 20 Hz to 20 KHz range. The metal can provides excellent shielding from a broad range of external sources. The nickel core provides high permeability combined with low losses.

Typical applications Input/output Isolation, Line Matching, Driver, Hybrid applications.

ELECTRICAL SPECIFICATIONS

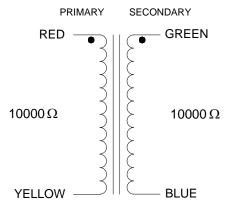
	,
<u>Characteristic</u>	<u>Typical</u>
Input Impedance	10,000 Ω
Output Impedance	10,000 Ω
Output Power	10.0 dbm
DCR	
Primary	886.0 Ω
Secondary	903.5 Ω
Inductance	@ 1.0 kHz, 1.0 V OC
Primary	36.5H
Secondary	36.5H
Impedance	@ 1.0 kHz, 1.0 V OC
Primary	882kΩ
Secondary	882kΩ
Frequency Response	±1db from 20 Hz to 20KHz
Turns ratio	1:1
Insertion Loss	< 1.0 db
Return Loss	20.0db
Longitudinal balance	-50.0db
Dielectric Strength	500 Vrms
-	



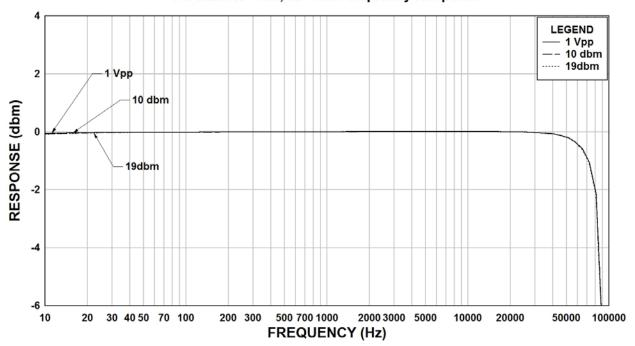




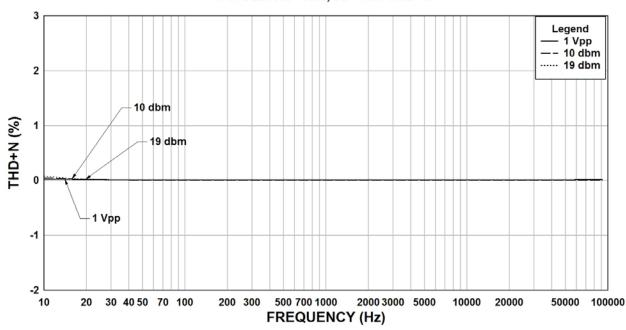




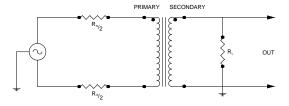
140UEX Rs=10K, RI=10K Frequency Response



140UEX Rs=10K, RI=10K THD+N



TYPICAL TEST CIRCUIT



Measurement instruments Hp4192a impedance analyzer Hp3456a DVM Keithley 2002 DVM D scope series iii audio analyzer

This drawing and the information in it is the property of Hammond Manufacturing. It may not be reproduced, transmitted or used in any manner whatsoever without the written permission of Hammond Manufacturing. Data subject to change without notice.